

Journal of Advanced Research in Fluid Mechanics and Thermal Sciences

Journal homepage: www.akademiabaru.com/arfmts.html ISSN: 2289-7879



Biogas to Fuel Cell State of The Art: A Review

Shafini Mohd Shafie^{1*}, A Harits Nu'man², Nik Nurul Anis Nik Yusuf³

¹ School of Technology Management and Logistics, College of Business, Universiti Utara Malaysia, 06010 Sintok, Kedah, Malaysia

² Universitas Islam Bandung, West Java, Indonesia

³ Department of Energy, Minerals and Materials Technology, Universiti Malaysia Kelantan, 17600 Jeli, Kelantan, Malaysia

Received 22 May 2021 Received in revised form 30 June 2021 Accepted 10 July 2021 Available online 13 August 2021 Conventional energy resources, while sustaining energy security in the aspect of energy supply and climate change issues. The fuel cell is one of the most potential resour to be explored in order to overcome the constraints of the current energy generation The aim of this paper is to discuss the entire cycle of the fuel cell system. It is start from biogas production up to the recent studies related to life cycle assessment on the cell studies. Most of the researchers focused on the technical part of fuel cell	ARTICLE INFO	ABSTRACT
Keywords:understanding the concept of fuel cell and referred to recently published articleKeywords:related to life cycle assessment. Hopefully, this study can provide the guideline	Received 22 May 2021 Received in revised form 30 June 2021 Accepted 10 July 2021 Available online 13 August 2021	Due to the emerging development in the energy industry, the demand for electricity consumption has sharply increased for each country. Therefore, a new recovery of energy resources is needed in consequence of the decreasing dependency on conventional energy resources, while sustaining energy security in the aspect of energy supply and climate change issues. The fuel cell is one of the most potential resources to be explored in order to overcome the constraints of the current energy generation. The aim of this paper is to discuss the entire cycle of the fuel cell system. It is starting from biogas production up to the recent studies related to life cycle assessment on fuel cell studies. Most of the researchers focused on the technical part of fuel cells; however, a comprehensive environmental assessment is essential to fully recognize the impact of fuel cells. Furthermore, this conceptual paper provided an idea on understanding the concept of fuel cell and referred to recently published articles related to life cycle assessment. Hopefully, this study can provide the guideline in determining the future energy for this country, in order to be less dependent on the

1. Introduction

Energy security and climate change issues encouraged the world to explore alternatives resources in electricity generation. Global energy security is one of the key concerns as it depends on the stability of energy supplies from energy exporters [1]. The fuel cell is one potential renewable energy (RE) system that can generate electricity via sustainable methods. Currently, Korea had already generated electricity using fuel cells for 59MW of electricity capacity [2]. In the United States, the largest fuel cell facility has already operated with a capacity of 14.9MW. Certain corporate buildings and commercial buildings in the US namely hospitals and shops have also begun operating using fuel cells from 200kW to 1MW. Meanwhile in Japan, about 120,000 fuel cell units have been installed for residential application. Singapore believes that the consumption of hydrogen technologies such as fuel cell can achieve its ambitious goal towards the Sustainable Singapore Blueprint [3]. Indonesia has already signed a memorandum of understanding (MOU) with fuel cell developer, AFC Energy

* Corresponding author.

https://doi.org/10.37934/arfmts.86.1.87104

E-mail address: shafini@uum.edu.my



which is based in the United Kingdom. Biomass resources are consumed to generate hydrogen gas for AFC Energy's fuel cells producing electricity [4]. In Thailand, the feasibility study indicated that the potential of solid oxide fuel cell to generate is about 1,069.42 GWh/yr of electricity [5]. Even though fuel cell is quite new and still under the research and development phase in the ASEAN region, it is highly potential to become the future energy system. Nevertheless, in developed countries, the encouragement of fuel cells is heavily supported by the government through legislation and policy. Table 1 lists the development of worldwide fuel cell consumption.

Table 1

Development of worldwide fuel cell consumption [6]

Country	Development	Target
Austria	Implemented regulation increased the market in fuel	Currently, the electricity supply is about 32.5%.
	cell consumptions.	By 2020, it is targeted to increase up to 34%.
	Currently, Austrian stakeholders have already	
	implemented training of combined heat and power	
Denmark	(CHP) systems that use fuel cell system. About 20% of government funding are channelled	By 2050, the aim is to generate electricity totally
Dennark	towards hydrogen and fuel cell research and	from renewable energy.
	development.	nom renewable energy.
Germany	Focus on the stationary power output of 5kW for	By 2050, it is targeted that the total energy
	residential supply.	supply will be 80% from renewable energy.
	By 2015, 800 units were installed as a demo project,	
	in energy and heating systems.	
	1000 MW of fuel cell CHP have already operated under 500,000 fuel cell heating appliances.	
Italy	The Regional Energy Plan already contains training	Improving energy security and achieve 20% of
itary	regarding fuel cell technologies specifically focusing	renewable energy consumption.
	on the consumption of hydrogen fuel and	
	component system of generation up to distribution.	
Japan	In 2009, Japan has turned into the world's earliest	By 2030, it is targeted that 10% of the
	country that commercialised residential fuel cell	residential sector will consume energy from
	systems.	stationary fuel cells that are equivalent to 5.3
	Then in 2014, about 70,000 units of fuel cell were	million units installed.
Cauth	operated in Japan.	Target to service 110/ of DE hu 2025
South Korea	Implemented the policies in terms of subsidies and renewable portfolio standard (RPS).	Target to consume 11% of RE by 2035.
Kulea	These will motivate them to penetrate fuel cell to the	
	industries. Consequently, companies like POSCO	
	Energy and Hyundai Motors are moving towards fuel	
	cell consumption.	
	A subsidy is provided for installation costs up to 50%.	
Sweden	For the development of fuel cell and hydrogen	By 2020, the aim for renewable energy
	projects, the government allocated EUR2 million a	consumption is 50%, which consists of 10% from
	year.	the transportation sector, 20% from energy
		efficiency and 40% from greenhouse gas (GHG)
		emission reduction.
United	30% of tax credit for installed fuel cell system.	By 2023, to reduce 3 billion tons of cumulative
States of America		carbon emissions.
America		



It seems that fuel cell technology has attracted many interests to be explored and utilised by combining it with available renewable energy resources. Therefore, this paper discusses the development of fuel cell including the type of fuel cell and biogas production in Malaysia that concentrates on technology and currently available biogas plants. Apart from that, it covers too about the life cycle assessment studies and recent studies on LCA that focus on the fuel cell.

2. Development of Fuel Cell

A fuel cell is an electrochemical component that provides electricity output from chemical energy that can be used in mobile and stationary applications. The inputs to the system are hydrogen gas or biogas and oxygen gas, while the outputs from the system are electricity and water. The type of fuel cell will determine the needed input gas and the output efficiency. There are seven types of the fuel cell, namely proton-exchange membrane fuel cell, direct methanol fuel cells, alkaline fuel cells, phosphoric acid fuel cells, molten carbonate fuel cells, solid oxide fuel cells, and reversible fuel cells based on Figure 1.

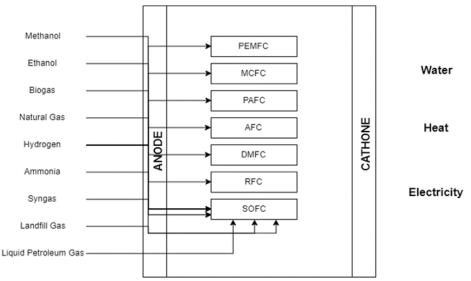


Fig. 1. Concept of a fuel cell system

The most common applications of fuel cell technologies are molten carbonate fuel cells (MCFC), solid oxide fuel cells (SOFC), and phosphoric acid fuel cells (PAFC). However, proton exchange membrane fuel cells (PEMFC) and alkaline fuel cells (AFC) have a small installation percentage that has been deployed to date [7].

2.1 Solid Oxide Fuel Cell (SOFC)

SOFCs are given higher efficiency up to 60% when transformed from chemical energy to electrical energy [8]. SOFCs have diverse fuel feeding systems that can inject natural gas, ammonia, hydrogen, methanol, biogas, synthesis gas etc. as input gas [9]. When it allows biogas feeding as input to the system, the emissions in terms of carbon dioxide (CO₂), nitrous oxide (NOx), and sulfur oxide (SOx) are lower as compared to the conventional boiler [10]. Research that studied biogas feeding [11] showed the result of applicable factors that could affect the overall efficiency of SOFC power plants. There is also a study that integrated SOFC with the pyrolysis-gasification process that generated electricity using a green treatment technique of plastic waste [12]. Rationally, if the fuel gas has



carbon atoms, the fuel cell system output can emit carbon dioxide. However, the emission is called carbon-neutral if the fuel gas is originally from biomass resources [13]. The efficiency of the SOFC gasification system can go up to 43% based on experiments of commercialised gasification and the use of SOFC stack [14]. The fuel variety input of SOFCs permits flexible plants that can produce power with economically-friendly benefits that attract the market in terms of fuel price without any risk and impact to the environment [15].

2.2 Microbial Fuel Cell (MFC)

Microbial fuel cells (MFCs) are one of the technologies for the future due to the applicable systems that consume wastewater to generate electricity. Its design factor allows the biological process to be directly converted to electrical power [16]. MFCs is one of the most promising methods to generate green energy [17].

2.3 Proton Exchange Membrane Fuel Cell (PEMFC)

This type of fuel cell is capable of establishing technology for combined heat and power plants [18]. Even though the study on fuel cell technology can be easily found in the journal (Table 2), the focus on life cycle assessment is still limited. Since fuel cell application in the Malaysian industries is still in its early stage, evaluating the entire life cycle of the system is probable to measure which component of the process offers the most significance towards environmental weight. Besides, it is needful to search for potential results towards achieving an environmental performance developments [21].

Table 2

Lists of most available type of fuel cell for combination with the biomass power plant Fuel Cell Type **Biomass Type** Description Ref SOFC Wood chips. Efficiencies up to 62% when used gasification with combined SOFC. [14] SOFC Sawdust, manure, Model of syngas fueled to the system. [19] solid waste. SOFC Use ammonia as fuel to SOFC, generate 100 kg/day of hydrogen [20] (equivalent to energy for fueling up to 20-30 fuel cell vehicles) as well as fast-charging electric vehicle and heat for local consumption.

3. Biogas Production in Malaysia

Malaysia generates a huge potential in biogas production due to the abundance of biomass resources especially oil palm [22]. Palm oil waste is potentially proposed in biogas production among many other varieties of biomass types that exist. Figure 2 shows the variety of biomass production in Malaysia.



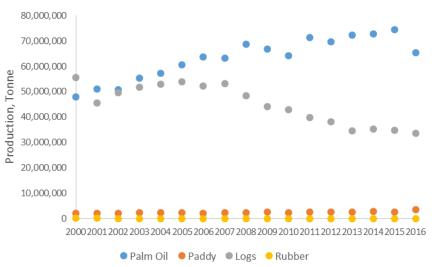


Fig. 2. Variety of biomass production in Malaysia

Figure 3 displays the waste production from palm oil mills in Malaysia. The type of wastes from mills such as palm oil mill effluent (POME), empty fruit bunch (EFB), palm fibre and palm shell are potentially applied in generating biogas. Therefore, an appropriate waste management system in palm oil mills can provide a clean and sustainable environment [23]. According to Shafie *et al.*, [24], by 2030, Malaysia has the potential to generate about 1474MW of electricity by using biogas resources. This is expected to fulfil Malaysia's National Renewable Energy Policy that targets 20% of renewable energy in mixing energy generation towards 2030. One way to achieve this is by enabling greater access to renewable energy sources. Other policies that encourage biogas production as energy resources are the Renewable Energy Act 2011 and Sustainable Development Energy Act 2011. Malaysia also has the National Biofuel Policy that aims to establish the consumption of biodiesel. In total, Malaysia has nine policies that are all related to the penetration of RE and strengthening energy security for sustainability purposes [25]. As the government strengthens the biogas industry, it is forecasted that this sector will contribute about RM20.2 billion to Malaysia's bioeconomy by 2020. The price of biomass per tons in the National Biomass Strategy study is RM200 per dry ton or equivalent to USD56 per dry ton [26].

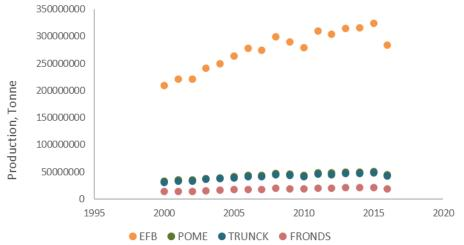


Fig. 3. Waste production from palm oil mills in Malaysia



Biogas is a biofuel that is produced from the microbial fermentation of organic waste [23]. It is a gas that is produced by the organic substrates under the anaerobic environment, among the complicated organic matter that is decomposed by anaerobic bacteria. The components inside the biogas are methane (55% to 70%), carbon dioxide (30% to 45%), and other traces of gases such as oxygen, carbon monoxide, and hydrogen sulphide. The smell of biogas is like the stench of rotten eggs; nevertheless, after desulfurisation, the smell is not easily perceptible. The raw materials to produce biogas are organic wastes such as biomass, animal waste, and wastewater. There are several commercialised techniques to produce biogas like anaerobic digestion and gasification.

3.1 Anaerobic Digestion

Anaerobic digestion is one of the thermal processes. It is a biological method that turns biodegradable matters into methane and carbon dioxide by numerous microorganisms in the environment without oxygen [27]. There are four stages in anaerobic digestion namely hydrolysis, acidogenesis, acetogenesis, and methanation [27]. Figure 4 shows the degradation steps of the anaerobic digestion process for palm oil waste [28].

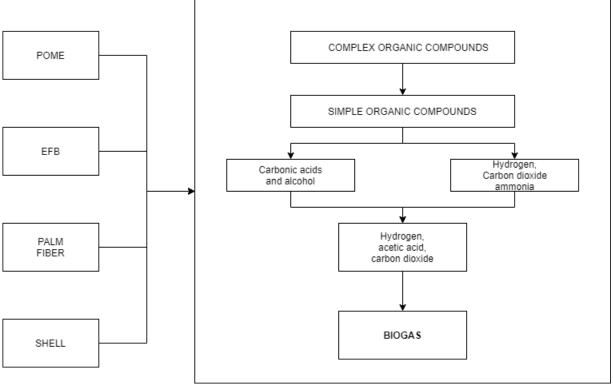


Fig. 4. Degradation steps of the anaerobic digestion process [28]

The hydrolysis stage is a chemical decomposition process that uses water to decompose chemical bonds of organic matter [29]. The acidogenesis stage ferments soluble matter produced by hydrolysis and generates volatile fatty acids (VFAs), carbon dioxide, hydrogen gas, and alcohols [30]. Acetogenesis is the process in which acetate is formed by reducing carbon dioxide from an organic acid. As for methanation, it is the process of methane generation from carbon dioxide and hydrogen, formate, alcohols, and methylated C₁ compounds [31].

Pecchi and Baratieri [32] stated that anaerobic digestion can recover energy from biomass which is completed by collecting the biogas from the waste stream produced by the bacteria. Besides, anaerobic digestion can produce valuable fertilisers which is the digest with improved properties



relative to untreated biomass. Anaerobic digestion can reduce agricultural and industrial wastes because they contain easily biodegradable materials to be decomposed. At the same time, it can decrease the usage of fossil fuels [33].

3.2 Gasification

Gasification is a conversion process from carbonaceous materials like coal and agricultural waste to syngas and can be used to generate electricity or other products such as chemical products, fuels and fertilisers [34]. Ng'andwe *et al.*, [35] defined gasification as a thermochemical process that turns biomass into gases to be used for multiple purposes. Gasification does not have combustion inside the closed reactor, but it uses a low amount of oxygen to change carbon-based materials into syngas.

There are several reactions occurring simultaneously in the gasification process which are drying, pyrolysis, oxidation and reduction [36]. The first step of gasification is drying, in which the water leaves the coal particles in the form of steam [37]. Then, the pyrolysis step involves heating the fuel in the absence of air to produce charcoal and tar gases [38]. Oxidation adds air and combines oxygen with the gases to produce waste products such as vapour and carbon dioxide [38]. Finally, the oxygen will be removed from waste products at high temperature to produce flammable gas [38].

The gas produced by gasification can be used to start up gasoline or diesel engines once completed with the cleaning and purification process. Moreover, it can be used to produce biofuel or generate electricity through gas engine, gas or steam turbine [35]. Besides, gasification will decompose the carbonaceous materials to the molecular level. Therefore, the impurities such as nitrogen and sulphur will be removed and become valuable industrial products [33].

3.3 Current Biogas Plants in Malaysia

Table 3 indicates the current biogas mill production in Malaysia. Most of these mills are using anaerobic digestion to produce biogas. These techniques constitute the process of biodegradable organic wastes. It is currently being practice in the palm oil industry and commonly applied in Malaysia due to cost-effectiveness and attractiveness of the method in relation to waste management and treatment [23-39]. Output biogas is used in electricity generation up to 2 MW per power plant. In 2012, about 36 out of 58 palm oil mills had already registered for biogas recovery under Clean Development Mechanism (CDM) projects. Report regarding the registered mills can be referred on the National Key Economic Area (NKEA) [40]. The data showed an increasing pattern. In 2016, about 92 biogas plants were already in operation. Further, an additional 9 plants were under construction and 145 plants were in various planning stages [41]. Malaysia has the huge potential to be one of the major contributors of renewable energy through palm oil biomass and biogas production [42]. However, in biogas production for power generation, there are limitations in using biogas as fuel due to low caloric value and impurities constraint. Besides, some technologies are still under research and development in local universities, thus it directly reduces the confidences of the stakeholders to invest in biogas power plants here [43]. Furthermore, Malaysia is still lacking in local anaerobic digestion technology due to the challenges in the deployment of biogas upgrading and injection [44]. The most challenging process on plant performance is related to the power system design and pre-conditioning process.



Table 3

Current biogas plants in Malaysia [45]

Name	Description	Location	Capacity (MW)	Technology	Cost (RM Million)
Havys Oil Mill Sdn Bhd	Using REGEN System (Waste Recovery and Regeneration System [33].	Palong, Negeri Sembilan	12.5	Anaerobic digestion.	
	The largest grid-connected palm oil mill effluent biogas plant in Malaysia is Cenergi.	Pahang			
Pantai Remis Biogas Power Plant, Perak	Carbon Savings: 1,153 tons. Typically, around 800m ³ of raw biogas per hour. Total Households Powered: 2,600 households (500 KWh per household).	Perak	1.5	In-ground anaerobic digester.	12
Cheekah Biogas Power Plant, Malaysia.	Carbon Savings: 16,602 tons CO _{2eq} . Total Households Powered: 2,160 (540 MWh per month). The plant produced 600 – 750 m ³ of raw biogas per hour.		1		8.6
Sri Jelutung Biogas Power Plant, Malaysia.	Carbon Savings: 24,903 tons CO _{2eq} . Total Households Powered: 3,200 (800 MWh per month).		1.5	In-ground anaerobic digester.	11
	Carbon Savings: 16,602 tons CO_{2eq} . Total Households Powered: 2,160 (540 MWh per month). The plant produced 600 – 750 m ³ of raw biogas per hour.	Sawira Biogas Power Plant, Malaysia	1	-	8.6
Havys Biogas Power Plant, Malaysia Palm Oil Waste Energy Resources Sdn. Bhd.	Carbon Savings: 33,204 tons CO _{2eq} . Total Households Powered: 4,000 (1,080 MWh per month). The process produces biogas, which can be reused to generate electricity for the running of the plant.		2		18
	In progress to export electricity into a system grid with a capacity of 1MW.	Cheekah- Kemayan Palm Oil Mill (GLT Energy Sdn Bhd)	1	In-ground biogas reactor.	
	EPCC for In-Ground Biogas. Status: In progress.	Taclico Palm Oil Mill (GLT Bio Sdn Bhd Kulim, Kedah	1		
Rompin Palm Oil Mill (GLT Renewable Sdn. Bhd.)	In-ground biogas reactor. In progress.	Rompin	2		
Setia Kawan Palm Oil Mill (GLT Eco Sdn. Bhd.)	In-ground biogas.	Kulim, Kedah	2		



Table 3 (continued)

Name	Description	Location	Capacity (MW)	Technology	Cost (RM Million)
Sawira Makmur Palm Oil Mill (GLT Energy	In progress to export electricity into a system grid with a capacity of 1MW.	Bandar Muadzam Shah, Pahang	1		
Sdn. Bhd.)		U U			
Felda Bukit Sagu	In-ground biogas reactor.	Kuantan,			
Palm Oil Mill	Status: In operation. Biogas storage of 25,000 m ³ for power generation.	Pahang			
Mukah Palm Oil Mill	In-ground biogas reactor. In operation. Biogas production of 1000 m ³ .	Mukah, Sarawak			
Sri Jelutong Palm Oil Mill		Pekan, Pahang	1.2		
Havys Palm Oil Mill	In-ground biogas reactor, engineering design and testing and commissioning consultancy.	Palong, Pahang	2		
Rinwood Palm Oil Mill	In-ground biogas storage system. Status: In operation. Biogas storage of 1,200 m ³ .	Mukah, Sarawak			
Sg Kahang Palm Oil Mill	In-ground biogas storage system. Biogas storage of 17,000 m ³ .	Sungei Kahang, Johor			
Prosper Palm	Anaerobic Reactor.	Bandar Seri	1		
Oil Mill	Generating 1MW of electrical power for the mill's kernel crushing plant.	Jempol, Negeri Sembilan	_		

4. Life Cycle Assessment Studies

Based on previous studies on LCA of fuel cells, it is found that feeding biogas into fuel cells can reduce the environmental impact [21-46]. Recently, most literature related to the LCA of fuel cell systems only concentrated on the manufacturing process and limited studies focused on gas feeding in their system boundary [10]. According to Rillo *et al.*, [10], a wider environmental assessment is requisite to completely comprehend the impact of the biogas-fed SOFC system and its application. Aziz *et al.*, [23], stated that there is still no available LCA study that is conducted to specifically focus on biogas production in Malaysia. Therefore, this paper aims to review the available LCA that applies solid oxide fuel cell feed with biogas considering all the stage involved.

4.1 LCA Methodology Standard

Life cycle assessment or LCA is an established method in accessing the environmental impact of a product or service. According to Staffell and Andy [47], LCA is an instrument to analyse and determine the environmental impacts of services and products for the entire life cycle ("cradle-tograve approach"). LCA starts from the material or fuel searching up to the production and disposal or recycling of the inspected objects. The international standards that mainly related to LCA are Environmental Management - Life Cycle Assessment - Principles and Framework (ISO 14040) and Environmental Management - Life Cycle Assessment - Requirements and Guidelines (ISO 14044). The main process related to LCA is (1) goal and scope, (2) life cycle inventory analysis, (3) impact assessment, and (4) interpretation. Figure 5 shows the LCA framework [48-49].



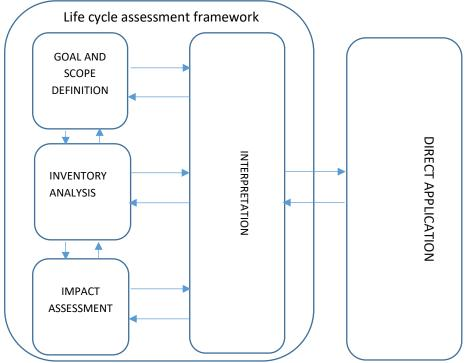


Fig. 5. Life cycle assessment framework [48-49]

4.2 Goal and Scope

Goal and scope can be defined as the initial stage that decides the planning or target for the LCA study. These can be generated from the exact question, target audience and proposed request. The level of complexity of the LCA study entirely reflects the set goal. Meanwhile, the scope of the study is definite in terms of sequential, geographic and technical analysis.

4.3 System Boundary

Recent literature on the LCA of fuel cell systems focuses on the manufacturing phase [10]. Figure 6 shows the possible system boundary in the life cycle of a product [50].

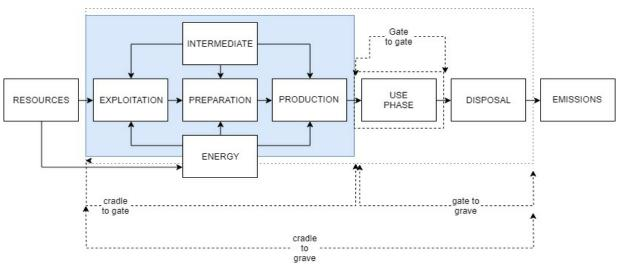


Fig. 6. Possible system boundary in the life cycle of a product [50]



Basically, there are three types of the application system boundary namely (i) cradle-to-gate up to production only; (ii) gate-to-grave from the production or manufacture to disposal or recycling; and (iii) cradle-to-grave from resources to disposal. As an example, the system boundaries applied in this paper contain biogas generation and fabrication of SOFC, the system operation and maintenance that is suited for the "cradle-to-gate" approach [9]. To study the life cycle of biogas feed fuel cell, it can be started with supplementing the feedstock, biogas production and biogas utilisation, which is feed to fuel cells. This is identical with the study on biogas production for power generation that used CHP (combined heat and power plant) concept [51]. This paper has also set its system boundary starting from feedstock, feedstock transport, fuel processing, fuel distribution, and electricity generation that consist of the SOFC system [52]. However, most of the papers were more focused on fuel cell manufacturer instead of biogas production. Inside the system boundary, biogas production was simplified to become only one process [9]. Rillo *et al.*, [10] only focused on the digestion process.

4.4 Inventory Analysis

The purpose of inventory analysis is to define the production system such as setting the system boundaries, planning the flow diagrams of unit processes, data collection for each process, execution allocation stages for multifunctional processes, and finalising the calculations. The key result in an inventory table lists the quantified inputs from and outputs to the environment-related with the functional unit, for example in terms of kg of carbon dioxide, kg of iron ore, kg of iron ore, cubic metres of natural gas, mg of phenol, etc. There are a few papers that listed out the output and input for their LCA process and the examples are 5kW SOFC [53], 100 kW [54] and 250kW [9]. These data are applicable for SOFC manufacturing and balance of plant within the SOFC systems.

4.5 Impact Assessment

Inventory analysis is purely the inventory table that is managed and interpreted in relation to the environmental and societal impacts. The outcome from this is a list of impact categories. The selected impact categories related to the environmental interventions that suit the category indicators. The definite model results are planned in the characterisation step. Optional normalization aid to specify the part of the modelled results in a worldwide or regional total. Lastly, the category indicator results can be grouped and weighted to comprise societal preferences of the numerous impact categories. Table 4 indicates the impact assessment for different articles that focused on LCA of fuel cell [9-10-46-53-58]. Significantly, two indicators of mostly analysis impact categories are global warming potential (GWP) and acidification potential (AP) [55].



Table 4

Previous studies on LCA of solid oxide fuel cell

Impact Assessment	References								
	[10]	[56]	[9]	[55]	[54]	[57]	[58]	[46]	[53]
Climate change	٧	٧	٧	٧	٧	٧	٧	٧	V
Fossil depletion	V	V	v		V	٧			
Acidification potential	٧	٧		٧	٧	٧		٧	V
Photochemical oxidant formation	٧	٧	٧	٧	٧	٧		٧	V
Particulate matter formation	V		v		v				
Ozone-depleting gases		٧		٧	٧	٧		٧	V
Eutrophication		٧		٧	٧	٧		٧	
Human toxicity			٧		٧	٧			
Water depletion			٧						
Ionising formation					v	٧			
Eco toxicity					٧	٧			
Agriculture land occupation					v				
Metal depletion					٧				
Abiotic depletion								٧	

4.6 Interpretation

Interpretation is the stage where the outcomes of the analysis, selection, and assumptions prepared through the development of the analysis, are assessed in terms of soundness and robustness leading to general decisions been drawn. The focal fundamentals of the interpretation phase are an evaluation of results, an analysis of outcomes and finally, designing the decision or conclusions which include recommendations of the study.

5. Recent Studies on Life Cycle Assessment of Fuel Cell

Most studies involved in Table 5 were specifically focused on fuel cell manufacturer by applying the gate-to-gate concept. None of the studies included the resources or production as the initial process in the setting of the system boundary. A majority of the LCA studies were related to solid oxide fuel cell due to the flexibility of fuel intake and its economic viability. Their wide range of applications in power generation included both stationary and portable aspects [59].



Table 5

Fuel Cell	Description	Goal and Scope	Functional Unit	System Boundary	Results	Ref
Solid oxide fuel cells (SOFCs)	Input gas by natural gas, hydrogen, ammonia and methanol.	Generate electricity and heat with 1 kWh and 0.635 kWh.	1 kWh electricity.	SOFC stack manufacture → SOFC Balance of Plant (Manufacture and Assembly) → SOFC Operation ← Fuel Production /Supply and Maintenance.	Consuming wind power for hydrogen production can reduce the climate change impact up to 0.05 kg CO _{2eq} /kWh.	[9]
	Considering biogas production and its use into fuel cell.	SOFC technology fuelled with biogas.	1 kWh of electricity.	Biogas production→ SOFC manufacturing → operation→ maintenance.	The GHG emission range between 0.2 kg CO _{2eq} /kWh (using AD system with sludge pre-thickening) to 0.36 kg CO _{2eq} /kWh (Current AD system without sludge pre-thickening).	[10
	Integration of SOFC with a conventional sugar ethanol power plant.	Nil	Setting as (1) Sugar \rightarrow 86 ton/h, (2) Ethanol \rightarrow 2.195 ton/h, (3) Electricity \rightarrow 847 kWh.	Sugarcane mill \rightarrow Juice treatment \rightarrow Evaporation, Crystallisation & Centrifugation \rightarrow Fermentation \rightarrow Distillation Reformer \rightarrow SOFC \rightarrow Post Combustor.	Reduction about 52%- 55% of greenhouse gases.	[60
	Assessing the environmental aspects for its entire life cycle.	Nil	Nil	Manufacturing → Operation → Disposal.	Manufacturing and disposal stage contribute about 2.1%- 9.5% and 0.1%-0.6%, while SOFC stack contribute about 70% to the total environmental impact.	[54
	Fuelled by gasified coal in bulk-scale solid oxide fuel cell power plants.	Nil	1 MWh of electricity.	Upstream coal supply chain→ (SOFC Commissioning) → Coal SOFC Plant → Transmission Network.	Reduce the climate change impact from 852 to 105 kg CO _{2eq} /MW h (87.6%).	[15
	Consume new materials for SOFC manufacture in order to reduce environmental impacts.	Nil	100 kW of electricity.	Raw material mining \rightarrow SOFC fabrication process \rightarrow Use \rightarrow End-of-life.	Suggest using sodium bismuth titanate that provides the lowest environmental impact across all the impacts investigated.	[61



Table 5 (continued)

Fuel Cell	Description	Goal and Scope	Functional Unit	System Boundary	Results	Ref
Solid oxide fuel cells (SOFCs)	Focus on the interaction between the manufacturing stages of the life cycle.	Identifying the key manufacturing stages of the fuel cell system.	1 kW of electricity	Stack → System assembly ← Balance of plant.	The whole supply chain of fuel cell system provides significant contribution towards the overall environmental impact.	[62]
	Fuelled with natural gas and fed with biogas is compared of the environmental impact.	Nil	1 kW h net of electricity.	Fuel cell supply → Fuel cell manufacturing → Fuel cell operation → Fuel cell end-of life.	Provide positive impacts towards abiotic depletion, eutrophication, global warming, ozone layer depletion and primary energy demand as compared to conventional resources.	[46]
Molten carbonat e fuel cell	LCA of molten carbonate fuel cell, 2.5 kW focus on fuel cell operation.	Nil	2.5 kW	Assembly → Operation → life end	Emitted 440 g of CO _{2eq} /kWh.	[63]
	Nil	A cross-scale assessment related to MCFC system of 500 Kw.	1 kWh of electricity	Fuel production \rightarrow MCFC Manufacturing \rightarrow Operation \rightarrow Maintenance	0.549 kg CO _{2eq} /kWh	[64]
	Input gas is natural gas.	Nil	1 kWh of electricity	Fuel processor → Power section→ Power conditioning	Need improvement in hydrogen production process.	[21]
	Decentralised heat and electricity production.	Nil	1 kWh of electricity	Raw material → Material manufacture → Product manufacture → Use → Disposal	Positive outcomes achieve when the input gas is fuelled with biogas rather than natural gas.	[65]
Polymer electrolyt e membra ne type (PEM)	Analyse the commercial PEMFC micro- CHP system with the reforcell system and steam reformer.	Environmental burdens of the commercial PEMFC micro-CHP system.	5kW of electricity	Micro-CHP production (Fuel cell and stack, fuel processor, balance of plant) \rightarrow Use (production of replacement places and treatment of old ones) \rightarrow End of life (treatment, recycled, landfill)	Reformer and boiler contribute towards GHG emissions. The production, maintenance and end- of-life of the micro- CHP are small contributors towards the impacts, excluding human health.	[66]

Figure 7 shows the result of recent number of publications related to fuel cell study. The result was obtained from the Elsevier Database with the keywords "type of fuel cell for all studies" and "type of fuel cell with LCA". SOFC and PEMFC were the most interesting types of fuel cell that authors published from 2010 until 2020. Even though the number of fuel cell studies is more than a thousand, only 0.8% up to 3.4% of the publications focused on life cycle assessment.



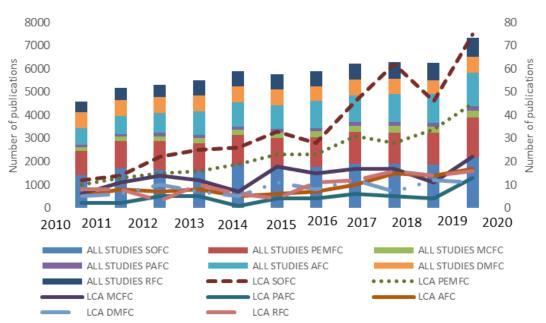


Fig. 7. Recent number of publications in fuel cell study

6. Conclusion

The fuel cell provides great potential for the future generation to produces electricity. Malaysia, as the country that produces abundant palm oil, creates a huge opportunity to utilising this gas to feed fuel cells. However, more research is needed in terms of its impact on the environment and the impending cost that will occur. Even Malaysia has such resources in producing biogas, the pioneering technology is still absent though. Biogas as an input to the fuel cell system seems to provide the vast potential to be explored. Hopefully, this paper can serve as a detailed guideline for other researchers in studying the life cycle assessment of biogas feed into the fuel cell. It also might as well be a base in exploring fuel cells in Malaysia. The application of fuel cells in electricity generation can reduce the dependency on fossil fuel. Concurrently, it can assist the government's achieving the target to consume 20% of RE in the electricity mix.

Acknowledgments

This research was financially supported by the Ministry of Higher Education Malaysia (FRGS-14199/2018). The authors would like to express utmost gratitude to the reviewers and associate editor for their comments which have improvised this manuscript.

References

- [1] Khattak, Muhammad Adil, Mohammad Azfar Haziq Ayoub, Muhammad Ariff Fadhlillah Abdul Manaf, Mohd Faidhi Mahru, Mohd Ridwan Mohd Juhari, Mira Idora Mustaffa, and Suhail Kazi. "Global energy security and European Union: A review." *Journal of Advanced Research in Applied Sciences and Engineering Technology* 11, no. 1 (2018): 64-81.
- [2] Overton, Thomas. "World's largest fuel cell plant opens in South Korea." *Power Magazine* (2014).
- [3] Chan, Siew Hwa, Jan Pawel Stempien, Ovi Lian Ding, Pei-Chen Su, and Hiang Kwee Ho. "Fuel cell and hydrogen technologies research, development and demonstration activities in Singapore–An update." *International Journal of Hydrogen Energy* 41, no. 32 (2016): 13869-13878. <u>https://doi.org/10.1016/j.ijhydene.2016.05.192</u>
- [4] AFC. AFC energy for clean energy in Indonesia, in Fuel Cell Bulletin. Elsevier, 2007. <u>https://doi.org/10.1016/S1464-2859(07)70313-9</u>
- [5] Saengprajak, Arnusorn, Aree Katcharoen, Wutthisat Chockua, and Jenjira Piamdee. "Prospective study of application the direct-biogas solid oxide fuel cell system to the biogas plant in Thailand." *Energy Procedia* 158 (2019): 978-983. <u>https://doi.org/10.1016/j.egypro.2019.01.239</u>



- [6] Stolten, P.D.D. *National Strategies and Plans for Fuel Cells and Infrastructure*. Energy Technology Network, 2014.
- [7] Weidner, E., R. Ortiz Cebolla, and J. Davies. "Global deployment of large capacity stationary fuel cells." *Tech. Rep* (2019).
- [8] Recalde, Mayra, Theo Woudstra, and P. V. Aravind. "Renewed sanitation technology: A highly efficient faecal-sludge gasification-solid oxide fuel cell power plant." Applied Energy 222 (2018): 515-529. <u>https://doi.org/10.1016/j.apenergy.2018.03.175</u>
- [9] Bicer, Yusuf, and Farrukh Khalid. "Life cycle environmental impact comparison of solid oxide fuel cells fueled by natural gas, hydrogen, ammonia and methanol for combined heat and power generation." *International Journal of Hydrogen Energy* 45, no. 5 (2020): 3670-3685. <u>https://doi.org/10.1016/j.ijhydene.2018.11.122</u>
- [10] Rillo, E., M. Gandiglio, A. Lanzini, S. Bobba, M. Santarelli, and G. Blengini. "Life cycle assessment (LCA) of biogas-fed solid oxide fuel cell (SOFC) plant." *Energy* 126 (2017): 585-602. <u>https://doi.org/10.1016/j.energy.2017.03.041</u>
- [11] Prodromidis, George N., and Frank A. Coutelieris. "Thermodynamic analysis of biogas fed solid oxide fuel cell power plants." *Renewable Energy* 108 (2017): 1-10. <u>https://doi.org/10.1016/j.renene.2017.02.043</u>
- [12] Cai, Weizi, Peipei Liu, Bin Chen, Haoran Xu, Zhijun Liu, Qian Zhou, Fangyong Yu et al. "Plastic waste fuelled solid oxide fuel cell system for power and carbon nanotube cogeneration." *International Journal of Hydrogen Energy* 44, no. 3 (2019): 1867-1876. <u>https://doi.org/10.1016/j.ijhydene.2018.11.159</u>
- [13] Archer, Sophie A., and Robert Steinberger-Wilckens. "Systematic analysis of biomass derived fuels for fuel cells." *international journal of hydrogen energy* 43, no. 52 (2018): 23178-23192. <u>https://doi.org/10.1016/j.ijhydene.2018.10.161</u>
- [14] Gadsbøll, Rasmus Østergaard, Jesper Thomsen, Christian Bang-Møller, Jesper Ahrenfeldt, and Ulrik Birk Henriksen.
 "Solid oxide fuel cells powered by biomass gasification for high efficiency power generation." *Energy* 131 (2017): 198-206. <u>https://doi.org/10.1016/j.energy.2017.05.044</u>
- [15] Nease, Jake, and Thomas A. Adams II. "Comparative life cycle analyses of bulk-scale coal-fueled solid oxide fuel cell power plants." *Applied Energy* 150 (2015): 161-175. <u>https://doi.org/10.1016/j.apenergy.2015.03.105</u>
- [16] Ulusoy, Isilay, and Anatoli Dimoglo. "Electricity generation in microbial fuel cell systems with Thiobacillus ferrooxidans as the cathode microorganism." *international journal of hydrogen energy* 43, no. 2 (2018): 1171-1178. <u>https://doi.org/10.1016/j.ijhydene.2017.10.155</u>
- [17] Yahya, Noor Fateen Afikah, Negar Dasineh Khiavi, and Norahim Ibrahim. "Green electricity production by Epipremnum Aureum and bacteria in plant microbial fuel cell." *Journal of Advanced Research in Applied Sciences and Engineering Technology* 5, no. 1 (2016): 22-31.
- [18] Facci, Andrea L., and Stefano Ubertini. "Analysis of a fuel cell combined heat and power plant under realistic smart management scenarios." *Applied Energy* 216 (2018): 60-72. <u>https://doi.org/10.1016/j.apenergy.2018.02.054</u>
- [19] Ghaffarpour, Z., M. Mahmoudi, A. H. Mosaffa, and L. Garousi Farshi. "Thermoeconomic assessment of a novel integrated biomass based power generation system including gas turbine cycle, solid oxide fuel cell and Rankine cycle." *Energy conversion and management* 161 (2018): 1-12. <u>https://doi.org/10.1016/j.enconman.2018.01.071</u>
- [20] Perna, A., M. Minutillo, E. Jannelli, V. Cigolotti, S. W. Nam, and J. Han. "Design and performance assessment of a combined heat, hydrogen and power (CHHP) system based on ammonia-fueled SOFC." *Applied Energy* 231 (2018): 1216-1229. <u>https://doi.org/10.1016/j.apenergy.2018.09.138</u>
- [21] Lunghi, Piero, Roberto Bove, and Umberto Desideri. "LCA of a molten carbonate fuel cell system." Journal of power sources 137, no. 2 (2004): 239-247. <u>https://doi.org/10.1016/j.jpowsour.2004.06.005</u>
- [22] Pakdeechot, Siravit, Sherly Hanifarianty, and Makatar Wae-hayee. "The Effects of Sterilization Time of FFB on Fruit-Bunch Separation and Crude Palm Oil Quality Using Direct Steaming." *Journal of Advanced Research in Applied Mechanics* 72, no. 1 (2020): 1-9. <u>https://doi.org/10.37934/aram.72.1.19</u>
- [23] Aziz, Nur Izzah Hamna A., Marlia M. Hanafiah, and Shabbir H. Gheewala. "A review on life cycle assessment of biogas production: Challenges and future perspectives in Malaysia." *Biomass and Bioenergy* 122 (2019): 361-374. <u>https://doi.org/10.1016/j.biombioe.2019.01.047</u>
- [24] Shafie, Shafini Mohd, Z. Othman, N. Hami, and S. Omar. "The Potential of using Biogas Feeding for Fuel Cells in Malaysia." International Journal of Energy Economics and Policy 10, no. 1 (2020): 109. <u>https://doi.org/10.32479/ijeep.8373</u>
- [25] Aziz, Nur Izzah Hamna A., Marlia M. Hanafiah, Shabbir H. Gheewala, and Haikal Ismail. "Bioenergy for a cleaner future: A case study of sustainable biogas supply chain in the Malaysian Energy Sector." *Sustainability* 12, no. 8 (2020): 3213. <u>https://doi.org/10.3390/su12083213</u>
- [26] Van Meijl, H., Edward Martinus Wilhelmus Smeets, Michiel van Dijk, J. P. Powell, and A. A. Tabeau. *Macro-economic impact study for Bio-based Malaysia*. LEI, part of Wageningen UR, 2012.
- [27] Liu, Ting, Xiaoqin Zhou, Zifu Li, Xuemei Wang, and Jiachen Sun. "Effects of liquid digestate pretreatment on biogas production for anaerobic digestion of wheat straw." *Bioresource technology* 280 (2019): 345-351. <u>https://doi.org/10.1016/j.biortech.2019.01.147</u>



- [28] Aziz, Nur Izzah Hamna Abdul, Marlia M. Hanafiah, and Mohamed Yasreen Mohamed Ali. "Sustainable biogas production from agrowaste and effluents-A promising step for small-scale industry income." *Renewable* energy 132 (2019): 363-369. <u>https://doi.org/10.1016/j.renene.2018.07.149</u>
- [29] Rogoff, Marc J., and Francois Screve. *Waste-to-energy: technologies and project implementation*. Academic Press, 2019. <u>https://doi.org/10.1016/B978-0-12-816079-4.00002-5</u>
- [30] Li, Yebo, Stephen Y. Park, and Jiying Zhu. "Solid-state anaerobic digestion for methane production from organic waste." *Renewable and sustainable energy reviews* 15, no. 1 (2011): 821-826. <u>https://doi.org/10.1016/j.rser.2010.07.042</u>
- [31] Angelidaki, Irini, Dimitar Karakashev, Damien J. Batstone, Caroline M. Plugge, and Alfons JM Stams. "Biomethanation and its potential." *Methods in enzymology* 494 (2011): 327-351. <u>https://doi.org/10.1016/B978-0-12-385112-3.00016-0</u>
- [32] Pecchi, Matteo, and Marco Baratieri. "Coupling anaerobic digestion with gasification, pyrolysis or hydrothermal carbonization: A review." *Renewable and Sustainable Energy Reviews* 105 (2019): 462-475. https://doi.org/10.1016/j.rser.2019.02.003
- [33] Chen, Ye, Jay J. Cheng, and Kurt S. Creamer. "Inhibition of anaerobic digestion process: a review." *Bioresource technology* 99, no. 10 (2008): 4044-4064. <u>https://doi.org/10.1016/j.biortech.2007.01.057</u>
- [34] Self, Stuart J., Bale V. Reddy, and Marc A. Rosen. "Review of underground coal gasification technologies and carbon capture." *International Journal of Energy and Environmental Engineering* 3, no. 1 (2012): 1-8. <u>https://doi.org/10.1186/2251-6832-3-16</u>
- [35] Ng'andwe, Philimon, Jacob Mwitwa, and Ambayeba Muimba-Kankolongo. *Forest policy, economics, and markets in Zambia*. Academic Press, 2015.
- [36] Chan, Wei Ping, Andrei Veksha, Junxi Lei, Wen-Da Oh, Xiaomin Dou, Apostolos Giannis, Grzegorz Lisak, and Teik-Thye Lim. "A novel real-time monitoring and control system for waste-to-energy gasification process employing differential temperature profiling of a downdraft gasifier." *Journal of environmental management* 234 (2019): 65-74. <u>https://doi.org/10.1016/j.jenvman.2018.12.107</u>
- [37] Sutardi, Tata, Manosh C. Paul, and Nader Karimi. "Investigation of coal particle gasification processes with application leading to underground coal gasification." *Fuel* 237 (2019): 1186-1202. https://doi.org/10.1016/j.fuel.2018.10.058
- [38] All Power Labs. *Gasifier Types*. 2021.
- [39] Kelompok, Penghadam. "Production of biogas through anaerobic digestion of Cabomba furcata in digester batch system." *Malaysian Journal of Analytical Sciences* 20, no. 6 (2016): 1491-1497. <u>https://doi.org/10.17576/mjas-2016-2006-30</u>
- [40] Bong, Cassendra Phun Chien, Wai Shin Ho, Haslenda Hashim, Jeng Shiun Lim, Chin Siong Ho, William Soo Peng Tan, and Chew Tin Lee. "Review on the renewable energy and solid waste management policies towards biogas development in Malaysia." *Renewable and Sustainable Energy Reviews* 70 (2017): 988-998. <u>https://doi.org/10.1016/j.rser.2016.12.004</u>
- [41] Loh, S. K., A. Nasrin, S. Mohamad Azri, B. Nurul Adela, and N. Muzzammil. "Biogas capture–A means of reducing greenhouse gas emissions from palm oil mill effluent." *Oil Palm Bulletin* 75 (2017): 27-36.
- [42] Rahman, Md Mizanur, Mohd Faizal Hasan, Aminuddin Saat, and Mazlan Abdul Wahid. "Economics of biogas plants and solar home systems: For household energy applications." *Journal of Advanced Research in Fluid Mechanics and Thermal Sciences* 33, no. 1 (2017): 14-26.
- [43] Mohd, MANSOR ISMAIL. "Renewable Energy Policy Status and Challenges of POME-Biogas Industry in Malaysia." *Pertanika Journal of Scholarly Research Reviews* 1, no. 1 (2015): 33-39.
- [44] Hoo, Poh Ying, Haslenda Hashim, Wai Shin Ho, and Sie Ting Tan. "Potential biogas generation from food waste through anaerobic digestion in peninsular Malaysia." *Chemical Engineering Transactions* 56 (2017): 373-378.
- [45] Abdullah, N., and F. Sulaiman. "The oil palm wastes in Malaysia." *Biomass now-sustainable growth and use* 1, no. 3 (2013): 75-93. <u>https://doi.org/10.5772/55302</u>
- [46] Strazza, Carlo, Adriana Del Borghi, Paola Costamagna, Michela Gallo, Emma Brignole, and Paola Girdinio. "Life Cycle Assessment and Life Cycle Costing of a SOFC system for distributed power generation." *Energy Conversion and Management* 100 (2015): 64-77. <u>https://doi.org/10.1016/j.enconman.2015.04.068</u>
- [47] Staffell, Iain, and Andy Ingram. "Life cycle assessment of an alkaline fuel cell CHP system." International journal of hydrogen energy 35, no. 6 (2010): 2491-2505. <u>https://doi.org/10.1016/j.ijhydene.2009.12.135</u>
- [48] Bhat, I. K., and Ravi Prakash. "LCA of renewable energy for electricity generation systems—a review." *Renewable and sustainable energy reviews* 13, no. 5 (2009): 1067-1073. <u>https://doi.org/10.1016/j.rser.2008.08.004</u>
- [49] Rebitzer, Gerald, Tomas Ekvall, Rolf Frischknecht, Davis Hunkeler, Gregory Norris, Tomas Rydberg, W-P. Schmidt, Sangwon Suh, B. Pennington Weidema, and David W. Pennington. "Life cycle assessment: Part 1: Framework, goal



and scope definition, inventory analysis, and applications." *Environment international* 30, no. 5 (2004): 701-720. <u>https://doi.org/10.1016/j.envint.2003.11.005</u>

- [50] Masoni, P., A. Zamagni, M. Bode, M. Finkbeiner, and K. Chomkhamsri. "Guidance Document for performing LCAs on Fuel Cells and H₂ Technologies." (2011).
- [51] Hijazi, O., S. Tappen, and M. Effenberger. "Environmental impacts concerning flexible power generation in a biogas production." *Carbon Resources Conversion* 2, no. 2 (2019): 117-125. <u>https://doi.org/10.1016/j.crcon.2019.05.001</u>
- [52] Lin, Jiefeng, Callie W. Babbitt, and Thomas A. Trabold. "Life cycle assessment integrated with thermodynamic analysis of bio-fuel options for solid oxide fuel cells." *Bioresource technology* 128 (2013): 495-504. <u>https://doi.org/10.1016/j.biortech.2012.10.074</u>
- [53] Baratto, Francesco, and Urmila M. Diwekar. "Life cycle assessment of fuel cell-based APUs." Journal of Power Sources 139, no. 1-2 (2005): 188-196. <u>https://doi.org/10.1016/j.jpowsour.2004.07.025</u>
- [54] Lee, Young Duk, Kook Young Ahn, Tatiana Morosuk, and George Tsatsaronis. "Environmental impact assessment of a solid-oxide fuel-cell-based combined-heat-and-power-generation system." *Energy* 79 (2015): 455-466. <u>https://doi.org/10.1016/j.energy.2014.11.035</u>
- [55] Mehmeti, Andi, Stephen J. McPhail, Davide Pumiglia, and Maurizio Carlini. "Life cycle sustainability of solid oxide fuel cells: From methodological aspects to system implications." *Journal of Power Sources* 325 (2016): 772-785. <u>https://doi.org/10.1016/j.jpowsour.2016.06.078</u>
- [56] Strazza, C., A. Del Borghi, P. Costamagna, A. Traverso, and M. Santin. "Comparative LCA of methanol-fuelled SOFCs as auxiliary power systems on-board ships." *Applied Energy* 87, no. 5 (2010): 1670-1678. <u>https://doi.org/10.1016/j.apenergy.2009.10.012</u>
- [57] Häfele, S., M. Hauck, and J. Dailly. "Life cycle assessment of the manufacture and operation of solid oxide electrolyser components and stacks." *International Journal of Hydrogen Energy* 41, no. 31 (2016): 13786-13796. <u>https://doi.org/10.1016/j.ijhydene.2016.05.069</u>
- [58] Kawajiri, Kotaro, and Tsutomu Inoue. "Cradle-to-gate greenhouse gas impact of nanoscale thin-film solid oxide fuel cells considering scale effect." *Journal of Cleaner Production* 112 (2016): 4065-4070. <u>https://doi.org/10.1016/j.jclepro.2015.05.138</u>
- [59] Ramadhani, F., Mohd Azlan Hussain, Hazlie Mokhlis, and S. Hajimolana. "Optimization strategies for Solid Oxide Fuel Cell (SOFC) application: A literature survey." *Renewable and Sustainable Energy Reviews* 76 (2017): 460-484. <u>https://doi.org/10.1016/j.rser.2017.03.052</u>
- [60] Casas, Yannay, Jo Dewulf, Luis E. Arteaga-Pérez, Mayra Morales, Herman Van Langenhove, and Elena Rosa. "Integration of Solid Oxide Fuel Cell in a sugar–ethanol factory: analysis of the efficiency and the environmental profile of the products." *Journal of Cleaner Production* 19, no. 13 (2011): 1395-1404. https://doi.org/10.1016/j.jclepro.2011.04.018
- [61] Smith, Lucy, Taofeeq Ibn-Mohammed, Fan Yang, Ian M. Reaney, Derek C. Sinclair, and SC Lenny Koh. "Comparative environmental profile assessments of commercial and novel material structures for solid oxide fuel cells." *Applied Energy* 235 (2019): 1300-1313. <u>https://doi.org/10.1016/j.apenergy.2018.11.028</u>
- [62] Karakoussis, V., N. P. Brandon, M. Leach, and R. Van der Vorst. "The environmental impact of manufacturing planar and tubular solid oxide fuel cells." *Journal of Power Sources* 101, no. 1 (2001): 10-26. <u>https://doi.org/10.1016/S0378-7753(01)00482-7</u>
- [63] Monaco, A., and U. Di Matteo. "Life cycle analysis and cost of a molten carbonate fuel cell prototype." *International journal of hydrogen energy* 36, no. 13 (2011): 8103-8111. <u>https://doi.org/10.1016/j.ijhydene.2011.01.106</u>
- [64] Mehmeti, Andi, Juan Pedro Pérez-Trujillo, Francisco Elizalde-Blancas, Athanasios Angelis-Dimakis, and Stephen J. McPhail. "Exergetic, environmental and economic sustainability assessment of stationary Molten Carbonate Fuel Cells." *Energy Conversion and Management* 168 (2018): 276-287. <u>https://doi.org/10.1016/j.enconman.2018.04.095</u>
- [65] Mehmeti, Andi, Francesca Santoni, Massimiliano Della Pietra, and Stephen J. McPhail. "Life cycle assessment of molten carbonate fuel cells: State of the art and strategies for the future." *Journal of Power Sources* 308 (2016): 97-108. <u>https://doi.org/10.1016/j.jpowsour.2015.12.023</u>
- [66] Di Marcoberardino, Gioele, Giampaolo Manzolini, Cécile Guignard, and Violaine Magaud. "Optimization of a micro-CHP system based on polymer electrolyte membrane fuel cell and membrane reactor from economic and life cycle assessment point of view." *Chemical Engineering and Processing-Process Intensification* 131 (2018): 70-83. <u>https://doi.org/10.1016/j.cep.2018.06.003</u>